Profile

Subunit:

Fakultät WISO

Name of the instructor:

Prof. Dr. Alfonso Sousa-Poza Multivariate Data Analysis (12343W)

Name of the course: (Name of the survey)

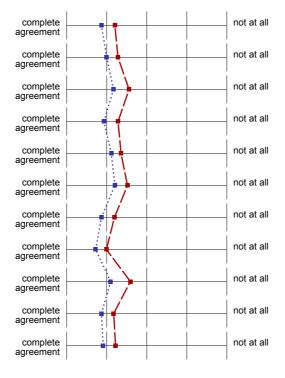
Comparative line:

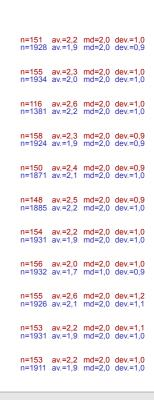
Compilation: Alle Vorlesungen des WS15/16 & SS16 - englisch

Values used in the profile line: Mean

1. Contents

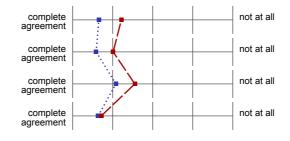
- 1.1) The learning goals of the lecture were clear to me.
- 1.2) The lecture helped me to achieve the learning objectives.
- 1.3) Overlaps with other modules helped me to achieve the learning objectives (if there was no overlap, please do not answer).
- 1.4) The lecturer clearly pointed out interrelations between different topics.
- 1.5) The lecture content was meaningfully related to other subjects in the degree program.
- 1.6) The lecturer effectively related lecture topics to other subjects in the degree program.
- 1.7) The lecturer provided satisfactory explanations of and comprehensive information about the topics covered in the course.
- 1.8) The lecturer used examples that enhanced students' understanding of the topics discussed.
- 1.9) The lectures were well-delivered and easy to follow.
- 1.10) The course was well structured.
- 1.11) It was worthwhile to attend this course.

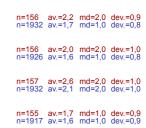




2. Atmosphere

- 2.1) The study and working atmosphere in this course was pleasant.
- 2.2) I felt free to ask questions and make comments.
- ^{2.3)} The lecturer inspired my motivation to learn.
- 2.4) The lecturer was motivated.





3. Workload

3.1) Compared with other modules, I would describe the workload for this module as



n=154 av.=4,2 md=4,0 dev.=0,8 n=1921 av.=3,6 md=3,0 dev.=0,8

6. Overall assessment

^{6.1)} Overall, I would rate the lecture as



n=151 av.=2,3 md=2,0 dev.=1,0 n=1775 av.=1,9 md=2,0 dev.=0,9

7. General information

7.1) I attended the course



n=149 av.=1,4 md=1,0 dev.=0,6 n=1784 av.=1,5 md=1,0 dev.=0,7